

# Discover your perfect door

#### Contents

Heath-Henderson	р3
Features and Benefits	p 4
Technical Engineering	p 7
Colours and Finishes	p 10
Hardware	p 11
Styles	p 12
Sheerwater Glass	n 22



# **Heath-Henderson**

### An exquisite and high quality door.

The first impression of your home is your front door. Choosing a type and style of entrance door is difficult enough, but if you're searching for a door which adds instant kerb appeal, then look no further!

Heath-Henderson doors are stylish, high quality, low-maintenance, modern composite and upvc doors.

The Heath-Henderson composite door is offered in an range of styles and is versatlie enough to suit any home of any period.

Heath-Henderson doors are built to the latest industry security, safety, and environmental standards. They are constructed in the UK by a manufacturer with over 30 years of British heritage and expertise.





#### **Features & Benefits**

**Heath-Henderson doors are made from the UK's market leading GRP composite door slab.** Our doors look great and can save you money on your heating bills compared to other doors in the market.

#### **Unparalleled Security**

Due to its rigid polymer subframe, high density CFC-free polyurethane foam core, high impact resistant GRP skin and high quality multi-point locks.

#### **Exceptional Durability**

High impact resistant glass reinforced polyester (GRP) skin. Selected Heath-Henderson products come with a 10 year peace of mind guarantee.

#### **Thermal Efficiency**

The Heath-Henderson door is 19% more thermally efficient than a 48mm solid timber core composite door and 17% more thermally efficient than a 44mm traditional timber panelled door.

#### **Low Maintenance**

Everything about a Heath-Henderson composite door is designed to be easy to maintain, including our insulated glass units. Simply clean with warm, soapy water.

#### **Excellent Weatherproofing**

Water resistant polymer composite rails that protect its core. Your door will keep the weather at bay and stay looking good for longer.

### **Superb Sound Insulation**

Weighted noise reduction of 31 decibels. It means you can be sure your new door will keep outside noise to a minimum, helping to make your home the haven you want it to be.





### **Technical Engineering of the Heath-Henderson Door**

#### **Quality Construction**

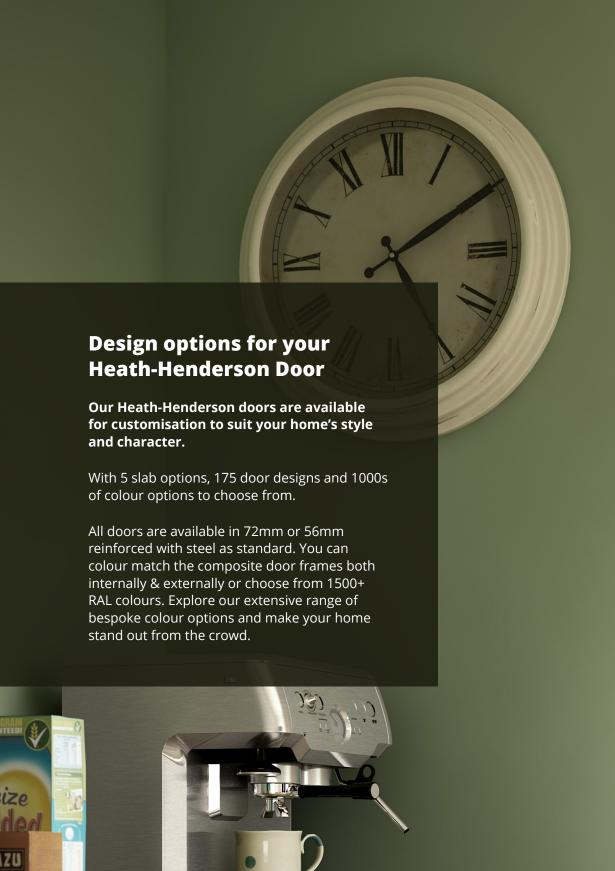
Thanks to its rigid polymer subframe, high density CFC-free polyurethane foam core, high impact resistant GRP skin and high quality multi-point locks. The door leaf and glazing system are major components when part of a door set and have a proven ability to achieve PAS24:2016, industry's enhanced security standard, a prerequisite in attaining certification to Secured by Design a police initiative to protect against unlawful intrusion.

#### **Optimum Security**

 WINKHAUS TRU-LOCK multi-point locking systems are fitted to all Elite Composite doors as standard. Superbly engineered, the Trulock mechanism is approved by the 'Secured by Design' Police initiative. Manufactured to meet the requirements of a modern door design, the Trulock delivers enhanced performance using low friction hook thrust plates for a smooth, precise operation.

- Sweet Dual Ring Pull available in chrome, black, gold and satin silver - dual sided as standard.
- The WINKHAUS HERITAGE multi-point locking system has a slam-shut operation whereby the lock hooks will automatically engage once the door is closed. A key is then required to gain entry from the outside.
- WINKHAUS AV2 As soon as the door is closed, automatic locking takes place with 2 high tensile steel hooks engaging without the need to lift a handle.
- WINKHAUS AV3 the autolock AV3 locking system from Winkhaus is an automatic multi-point locking system with independently acting hooks for claw action and sealing elements for a dynamic contact pressure. Triggered by means of a magnetic release on the frame and the door is secured against undesired entry. This ensures that the door always remains securely locked and remains firmly in its frame even without additional locking.








### Colours/Finishes for the Heath-Henderson Door

### **Standard Colour Range**

Choose from a range of standard to bring out the best in your door.



#### **Premium PRO Colour Range**

Our premium PRO colour range take your door the extra mile.



### **Frame Style**



#### **Even More Colour Choices**

We can match to any RAL colour of your choosing.

### Hardware options for the Heath-Henderson Door

#### **Extras**

- Door handles in several different styles with a vast variety of colour options to choose from.
- Letterplates in rounded, square, affinity and secure by design, all available in a variety of colours
- stainless steel bar handles in different shapes, designed to enhance the look of the modern home, creating a stunning, contemporary entrance.
- Two options of hinges available in several colours
- Threshold options including low 15mm and 44mm aluminium, low 56mm PVCu frame and MDS Mobility Door Cill options.

#### **Door handles**

- Sweet: available in rose gold, polished gold, stainless steel, polished chrome and black.
- Pioneer: available in gold, chrome, satin silver, bright bronze, stainless steel, white and black.
- Balmoral: available in antique black, bright bronze and graphite.
- Kensington: available in gold, chrome, bright bronze, graphite, satin silver, white and black.
- Secured by Design door handle: available in gold, chrome, satin silver and white.
- Secured by Design door knob: available in gold, chrome, bright bronze, graphite, satin silver, white and black.

### Letterplates

- Sweet rounded: available in polished gold, polished chrome, rose gold, stainless steel and black.
- Sweet square: available in polished gold, polished chrome, rose gold, stainless steel and black.
- Affinity: available in gold, chrome, satin silver, black, stainless steel and white.



# **Heath-Henderson Door Styles - Cottage**



# **Heath-Henderson Door Styles - Cottage Continued**







# **Heath-Henderson Door Styles - Country Style**



# **Heath-Henderson Door Styles - Double Rebate**







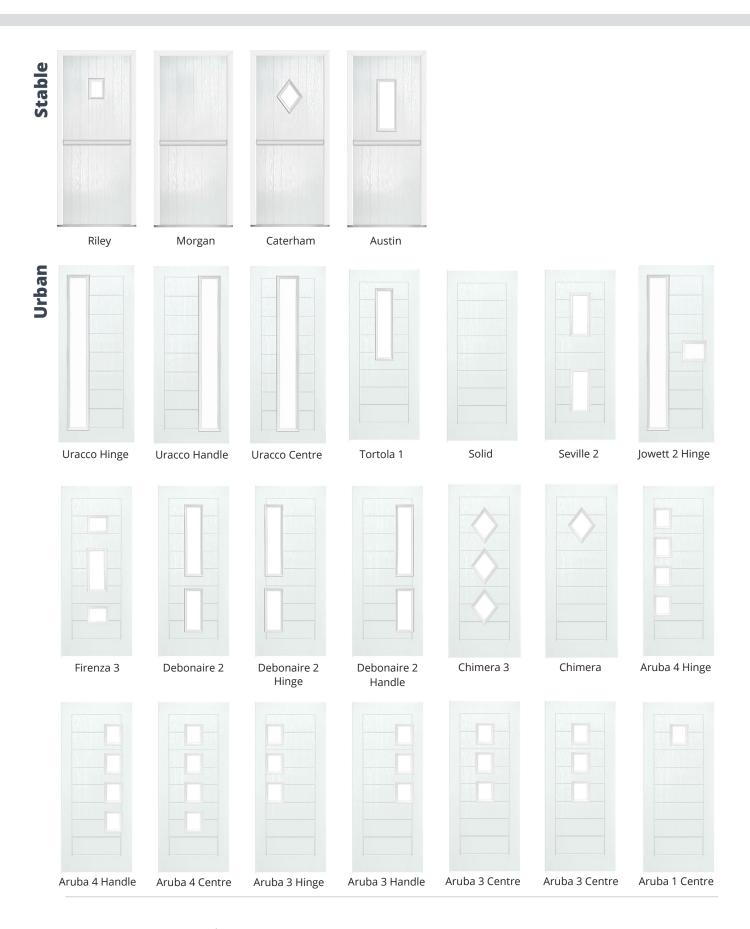
## **Heath-Henderson Door Styles - Flush**



## **Heath-Henderson Door Styles - Flush Continued and Traditional**



# **Heath-Henderson Door Styles - Stable & Urban**





### **Sheerwater Glass Information**

### **Time, Care & Attention**

We take time, care and attention sourcing the latest product technology so that the doors we supply our customers with are the best available on the market. We're so confident you'll be satisfied with your new door from Sheerwater Glass that we offer a full installation guarantee; we're not happy until you are.

We have an expert team of door designers and installers to help you make a decision you're completely satisfied with.



